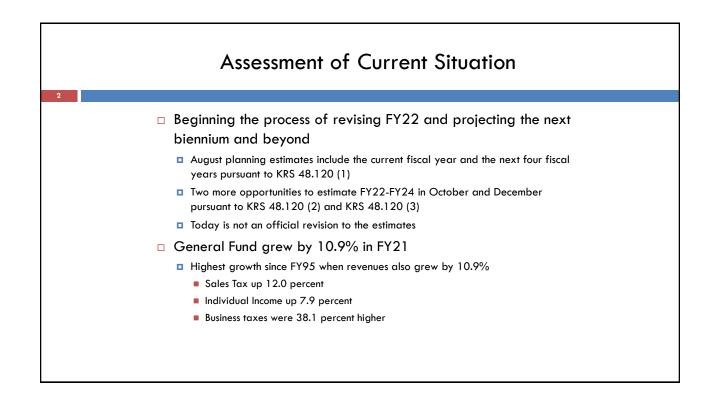
CFG PLANNING ESTIMATES

(AN UPDATE ON TAX REFORM AND FY21 FINAL REVENUE)

GREG HARKENRIDER DEPUTY EXECUTIVE DIRECTOR AUGUST 13, 2021

Office of State Budget Director



Summary Display of Official Estimates

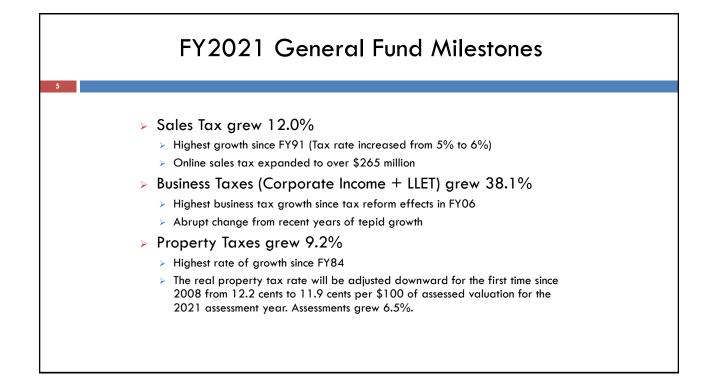
(General Fund, Millions \$)

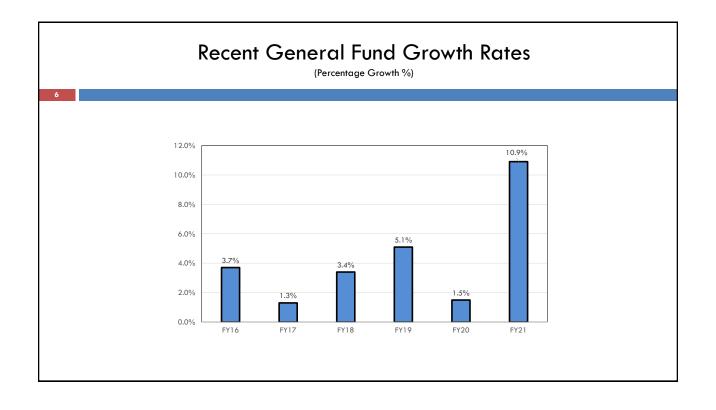
	<u>FY 2021</u>	<u>FY 2022</u>
CFG December Estimate	\$11,729.0	\$11,996.3
Legislative Impacts	(\$25.0)	(\$161.5)
Security Sales		\$15.0
Official Estimate	\$11,704.0	\$11,849.8
Actual Receipts	\$12,827.4	
Difference (from Official)	\$1,123.4	

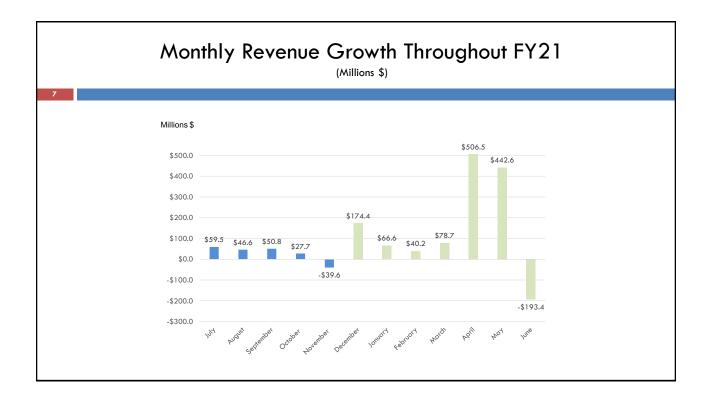
FY2021 General Fund Revenu	Jes
----------------------------	-----

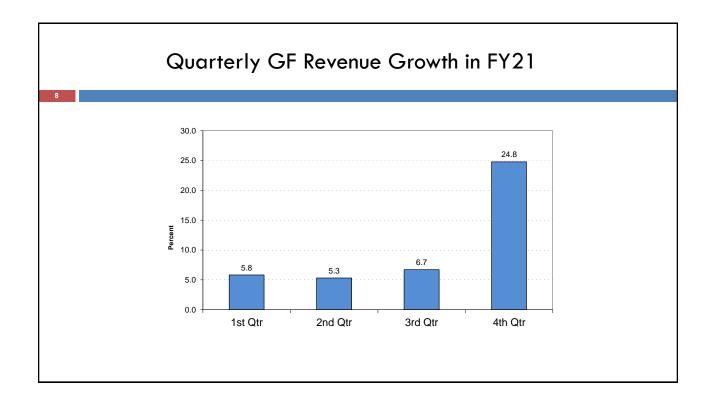
(FY21 revenue totals, \$ million)

	FY21 Actual Receipts	FY21 Enacted Estimate	Difference from Enacted	Percent Change vs. FY20
Sales and Use	\$4,561.0	\$4,232.8	\$328.2	12.0
Individual Income	5,143.8	4,813.0	330.8	7.9
Corp Inc & LLET	882.8	547.5	335.3	38.1
Coal Severance	56.1	52.4	3.7	-4.7
Cigarette Taxes	349.9	345.2	4.7	-1.4
Property	702.5	663.7	38.8	9.2
Lottery	289.1	286.1	3.0	6.5
Other	<u>842.2</u>	763.3	<u>78.9</u>	10.4
TOTAL	\$12,827.4	\$11,704.0	\$1,123.4	10.9%









FY2021 Road Fund Revenues

(FY21 revenue totals, \$ million)

	FY21 Actual Receipts	FY21 Enacted Estimate	Difference from Enacted	Percent Change vs. FY20
Motor Fuels	\$748.4	\$756.2	-\$7.8	0.9
Motor Vehicle Usage	620.9	568.6	52.3	24.4
Motor Vehicle License	125.5	117.2	8.3	15.5
Motor Vehicle Operators	22.1	17.2	4.9	70.8
Weight Distance	83.2	79.7	3.5	-0.2
Investment Income	-0.1	0.2	-0.3	-101.9
Other	<u>42.5</u>	<u>38.6</u>	<u>3.9</u>	<u>8.9</u>
TOTAL	\$1,642.3	\$1,577.7	\$64.6	10.1%

