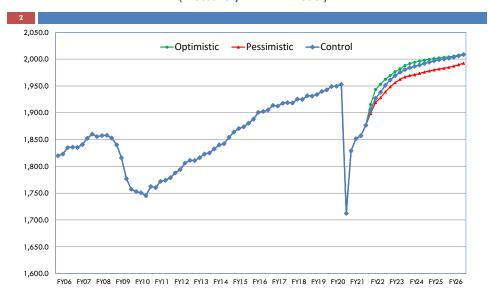


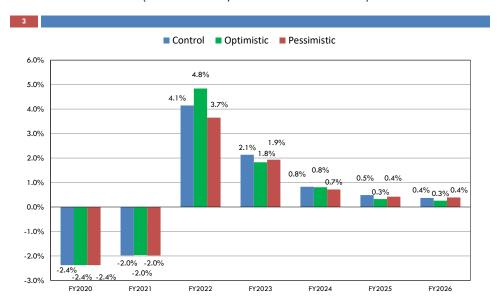
Kentucky Non-Farm Employment

(Thousands, KY MAK Model)



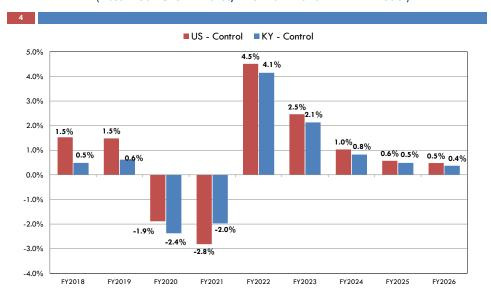
Kentucky Non-Farm Employment Forecasts

(KY MAK Model, Fiscal Year Growth Rates)



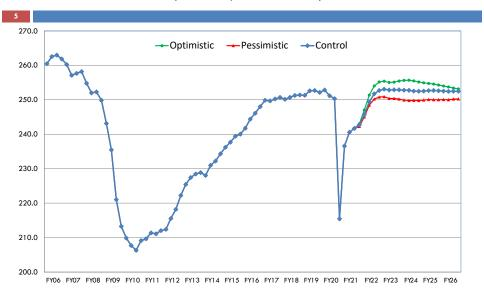
Non-Farm Employment – US and Kentucky

(Fiscal Year Growth Rates, IHS Markit and KY MAK Model)



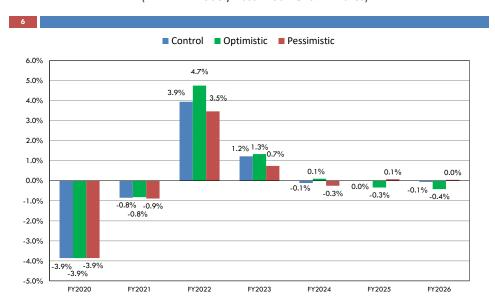
Kentucky Manufacturing Employment

(Thousands, KY MAK Model)



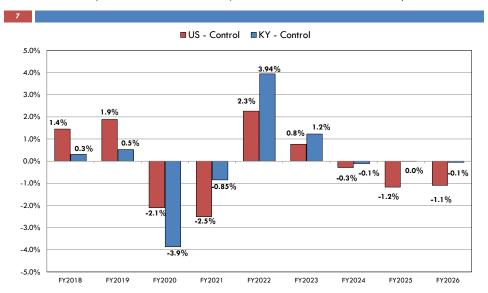
Kentucky Manufacturing Employment Forecasts

(KY MAK Model, Fiscal Year Growth Rates)



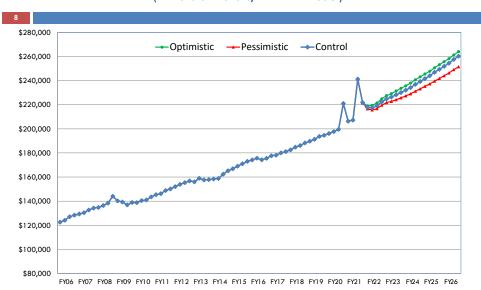
Manufacturing Employment – US and Kentucky

(Fiscal Year Growth Rates, IHS Markit and KY MAK Model)



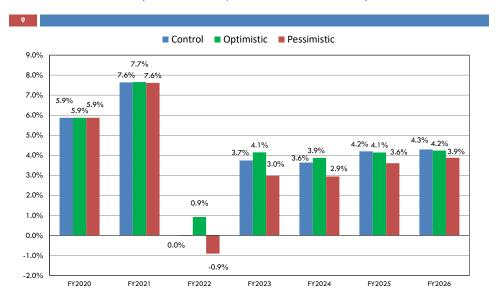
Kentucky Personal Income

(Millions of Dollars, KY MAK Model)



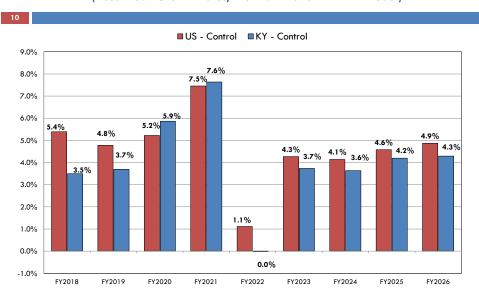
Kentucky Personal Income Forecasts

(KY MAK Model, Fiscal Year Growth Rates)



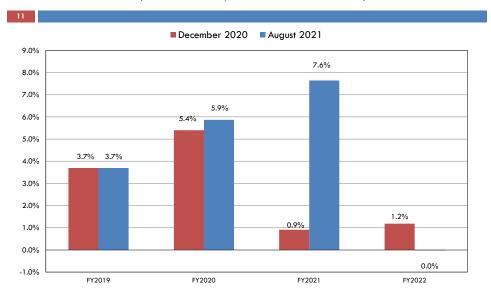
Personal Income – US and Kentucky

(Fiscal Year Growth Rates, IHS Markit and KY MAK Model)



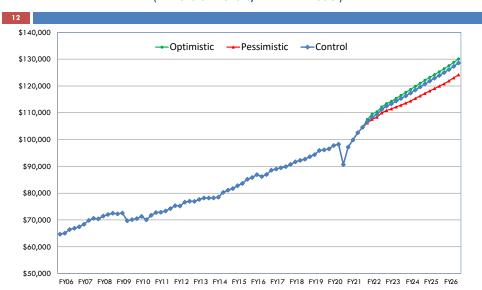
Kentucky Personal Income Forecasts

(KY MAK Model, Fiscal Year Growth Rates)



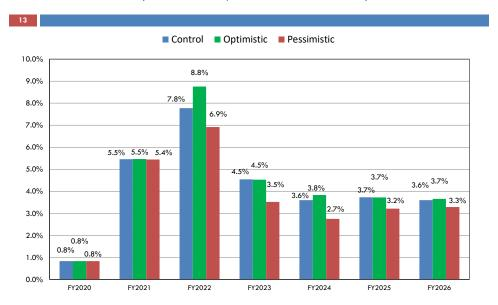
Kentucky Wages and Salaries Forecasts

(Millions of Dollars, KY MAK Model)



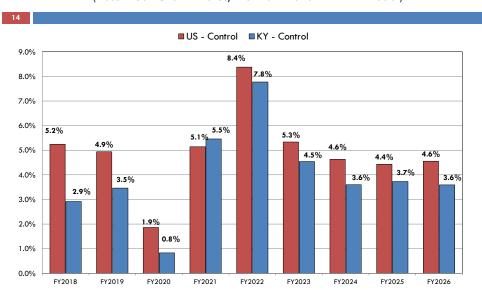
Kentucky Wages and Salaries Forecasts

(KY MAK Model, Fiscal Year Growth Rates)



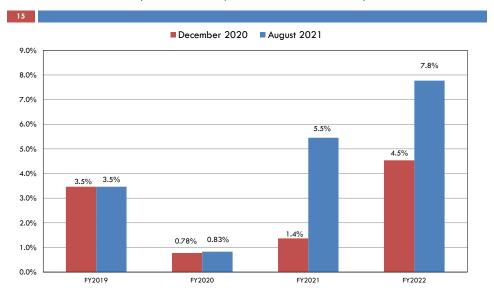
Wages and Salaries – US and Kentucky

(Fiscal Year Growth Rates, IHS Markit and KY MAK Model)



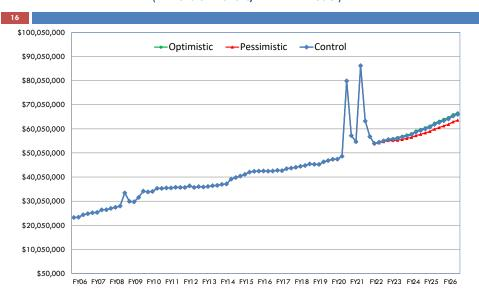
Kentucky Wages and Salaries Forecasts

(KY MAK Model, Fiscal Year Growth Rates)



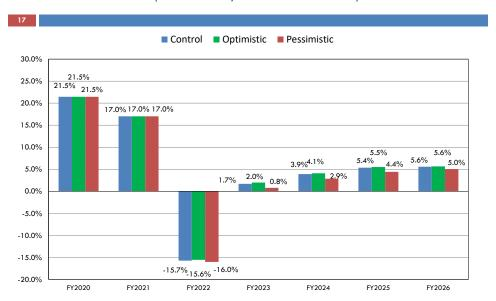
Kentucky Transfer Payments

(Millions of Dollars, KY MAK Model)



Kentucky Transfer Payments Forecasts

(KY MAK Model, Fiscal Year Growth Rates)



Kentucky Transfer Payments Forecasts

(KY MAK Model, Fiscal Year Growth Rates)

