









Home

Pricing

Quality & Data

Your Community

FAQs

Contact

Be an Informed Consumer





#### Pricing

Access basic info about services & charges at Kentucky hospitals



#### Quality

Learn how Kentucky hospitals are working to provide the best quality care

Health Care Consumers and Researchers, You're in the right place to receive basic, facilityspecific information about services and charges!

The charges available on this website are hospital charges and do not include the professional services provided by a physician, surgeon, radiologist, and anesthesiologist, pathologist, advanced practice nurse or other independent practitioners.



www.kyhealthcareconsumer.com



#### **Kentucky Hospital Charge Information**

- Comparative Hospital Charge Information for Inpatient discharges falling within a given severity level for a diagnostic condition (MSDRG) using the all-payer source Administrative Claims Data.
  - Discharge Count
  - Average Total Charge
  - Average Charge Per Day
  - Average Age
  - Average Length of Stay

Kentucky Hospital Association

Based on charges not payment data







- Inpatient Services
- Hospital(s)
- Outpatient Services
- Website allows the consumer to search by
  - Part of Body
  - Select an Inpatient or Outpatient Service
  - Select up to ten (10) hospital and/or facility

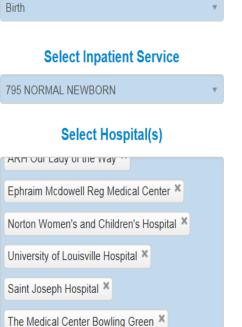






Home Inpatient Charges Outpatient Charges Outpatient Surgical Charges Contact

#### **Select Part of Body**



#### 2018 Comparable Charges Report for NORMAL NEWBORN

Hospital	Discharge Count	Avg. Total Charge	Avg. Charge Per Day	Avg. Age	Avg. Length Of Stay
State	31,924	\$3,661	\$1,818	0	2.1
Norton Women's and Children's Hospital	2,995	\$3,109	\$1,400	0	2.3
The Medical Center Bowling Green	1,820	\$2,461	\$1,207	0	2.1
University of Louisville Hospital	1,024	\$3,779	\$1,833	0	2.1
Ephraim Mcdowell Reg Medical Center	413	\$2,579	\$1,189	0	2.2
Saint Joseph Hospital *					
ARH Our Lady of the Way *					

The <u>Average Charge</u> is based on <u>Hospital Charges</u> and does not include the professional services provided by a physician, surgeon, radiologist, anesthesiologist, pathologist, advanced practice nurses or other independent practitioners.

<sup>\*</sup> Hospitals are not listed on a report if they had fewer than 20 cases treated for that condition (MSDRG) within the 12 month period covered by the data.



- Hospitals are not listed on a report if they had fewer than 20 cases treated for that particular condition (MSDRG) within the
  12 month period covered by the data
- The Average Charge is based on Hospital Charges (not payment data) and does not include the professional services provided by physician, surgeon, radiologist or other practitioners.
- The actual charges will vary depending on the unique health situation of the consumer, the specific providers that treat you, your insurance and any financial assistance the consumer might receive for the service.
- The Pricing Data is a starting point for a consumer to have an informed discussion between the consumer, their doctors and the insurance company.

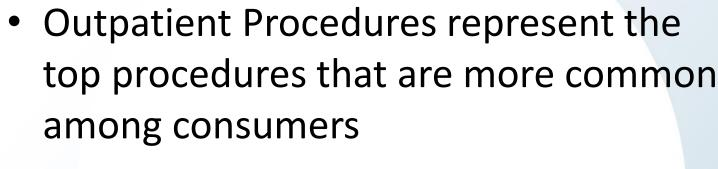




- Outpatient Charges are based on CPT and/or HCPCS codes
- Outpatient Charges for the following
  - Hospitals
  - Hospital Owned Ambulatory Facilities
  - Free Standing Ambulatory Facilities currently collected through the Administrative Claims Data







- MRI
- CT Scan
- Display for the consumer
  - Total Cases
  - Average Charge

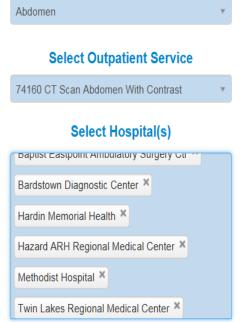






Home Inpatient Charges Outpatient Charges Outpatient Surgical Charges Contact

#### **Select Part of Body**



#### 2018 Comparable Charges Report for CT Scan Abdomen With Contrast

Hospital Name	Total Cases	Average Charge
State Total	4,697	\$2,211
Hardin Memorial Health	49	\$1,436
Hazard ARH Regional Medical Center	43	\$2,455
Methodist Hospital	28	\$1,906
Twin Lakes Regional Medical Center	28	\$2,043
Baptist Eastpoint Ambulatory Surgery Ctr *		
Bardstown Diagnostic Center *		

The <u>Average Charge</u> is based on <u>Hospital Charges</u> and does not include the professional services provided by a physician, surgeon, radiologist, anesthesiologist, pathologist, advanced practice nurses or other independent practitioners.

<sup>\*</sup> Hospitals are not listed on a report if they had fewer than 20 cases treated for that condition (CPT/HCPCS Code) within the 12 month period covered by the data.





- Outpatient Surgical Charges represent surgical cases based on the CPT/HCPCS codes
- The charges are based on the surgical cases which may contain one or more CPT/HCPCS codes on the record
- Display for the consumer
  - Total Number Cases
  - Average Charge the average price for all cases in for the selected group of cases
  - 20<sup>th</sup> Percentile 20 percent of the cases performed at this facility had a charge lower than this specific charge or 80 percent had a higher charge than this
  - 80<sup>th</sup> Percentile 80 percent of the cases performed at this facility had a charge lower than this specific charge or 20 percent had a higher charge than this..

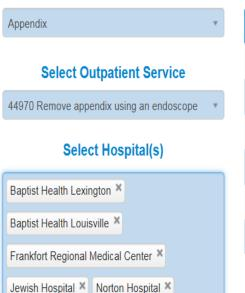






Home Inpatient Charges Outpatient Charges Outpatient Surgical Charges Contact

#### **Select Part of Body**



#### 2018 Comparable Charges Report for Remove appendix using an endoscope

Hospital Name	Total Cases	Average Charge	20th Percentile	80th Percentile
State Total	4,544	\$27,161	\$22,980	\$31,214
Frankfort Regional Medical Center	58	\$32,943	\$29,355	\$35,492
Baptist Health Louisville	191	\$28,798	\$22,426	\$33,860
Baptist Health Lexington	162	\$33,298	\$27,373	\$39,926
Jewish Hospital	88	\$32,397	\$27,031	\$38,049
Norton Hospital	47	\$30,425	\$25,676	\$34,384

The <u>Average Charge</u> is based on <u>Hospital Charges</u> and does not include the professional services provided by a physician, surgeon, radiologist, anesthesiologist, pathologist, advanced practice nurses or other independent practitioners.

<sup>\*</sup> Hospitals are not listed on a report if they had fewer than 20 cases treated for that condition (CPT/HCPCS Code) within the 12 month period covered by the data.





- Link to each hospitals financial assistance page on website
  - Payment and out of pocket costs
  - Financial Counseling/Services
- Interactive Session
  - Ask about Insurance
- Adding Accrediting bodies for each hospital and facility
- Price Estimator







