

Interim Joint Committee on Local Government

November 15, 2022

Who We Are

The Kentucky Association of Counties (KACo) is a non-profit, non-partisan, member-owned association of elected county officials in all 120 counties. KACo provides services and products to support, educate and advocate for our members.



Member Driven

Through grassroots efforts to gather feedback from members, issues become priorities for our advocacy team.



Board Guided

The Board defines KACo's guiding principles and policy priorities based on member and staff input.



Team Executed

Members, affiliates and other stakeholders work with our advocacy team year-round to accomplish our advocacy goals.

Telling the County Story

Kentucky's counties provide a wide range of services to their residents.

Bridges Roads Elections Law Enforcement Jails Incarceration and transportation of prisoners Jail construction, maintena 911 services Law enforcement Hospitals and ambular equipment Economic development Motor vehicle regist Water and wastewater recreation Conservation Libraries Flood control Planning and zd reapportionment Extension offices Indigent burial Incarceration Purchase, maintenance and storage of election equipment Criminal prosecution Animal control Solid waste security Parks and recreation legal records Code enforcement Public Health Fiscal Court/constable reappo death investigations Child support Roads and bridges Property tax collection administration Election Emergency and disaster management service Motor vehicle tax and fee collection Recording and maint zoning Tourism Airports Senior centers Permits and licensing and transportation of prisoners Jail construction, maintenance and admi Hospitals and ambulance service 911 services Law enforcement Motor vehicle registration Economic development wastewater Flood control Planning and zoning Touri Conservation Libraries **Economic Developmen** Tax Collection **Disaster Response**



Emergency Management Court Security Disaster 911 Election administration Purchase, maintenance and storage of election Animal control Solid waste aining legal records Code enforcement Public Health Parks and Cause of death investigations Child support Fiscal Court/constable administration Roads and bridges Property tax collection Election Fire protection Emergency and disaster management ervice Cour Motor vehicle tax and fee collection Recording and maintaining ration Senior centers Permits and licensing Cause o Tourism ion and transportation of prisoners Jail construction, maintenance and 911 services Law enforcement Hospitals and ambulance iipment Water and wastewater Economic development Motor vehicle nd recreation Conservation Libraries Flood control Planning and ble reapportionment Extension offices Indigent burial Incarceration administration Purchase, maintenance and storage of election equipmen Criminal prosecution Animal control Solid waste Water and Public Health records Code enforcement Parks and recreation use of death investigations Child support Fiscal Court/constable **Water and Wastewater** Solid Waste **Animal Control**

County Transportation Infrastructure

Counties own and maintain half of all the road miles and a third of all the bridges in the state.

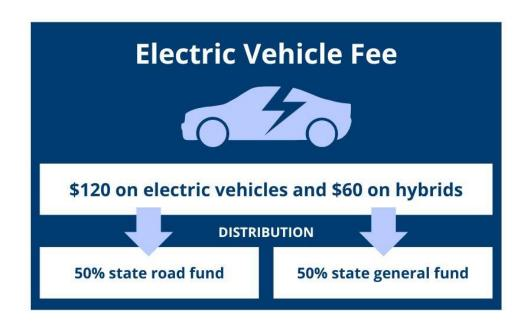


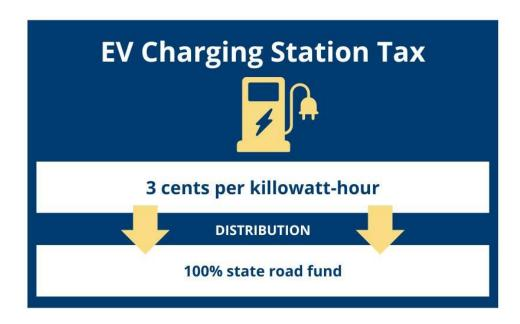


Source: U.S. Department of Transportation, Federal Highway Administration, 2020

Electric Vehicle Revenue

As the statute is currently written, counties will not receive any funding from the electric vehicle fee or charging station tax when they go into effect in January 2024.





Counties receive 18.3% of the motor fuels tax through the revenue sharing formula (KRS 177.320).

County Tax Revenue

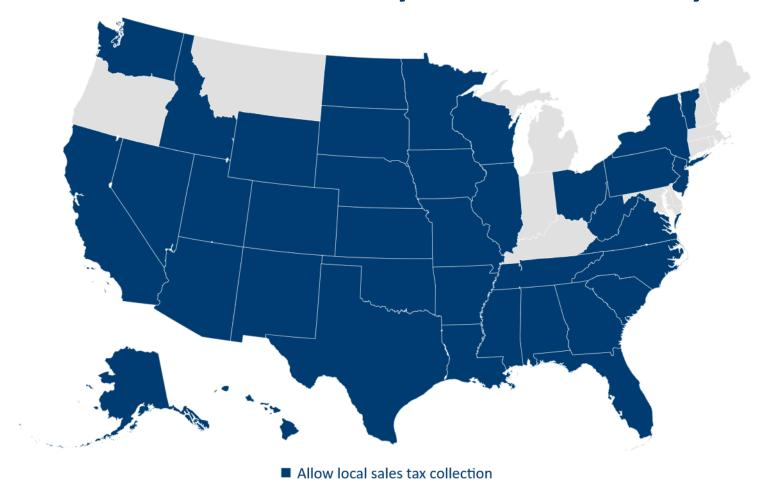
Top County Tax Revenue Sources



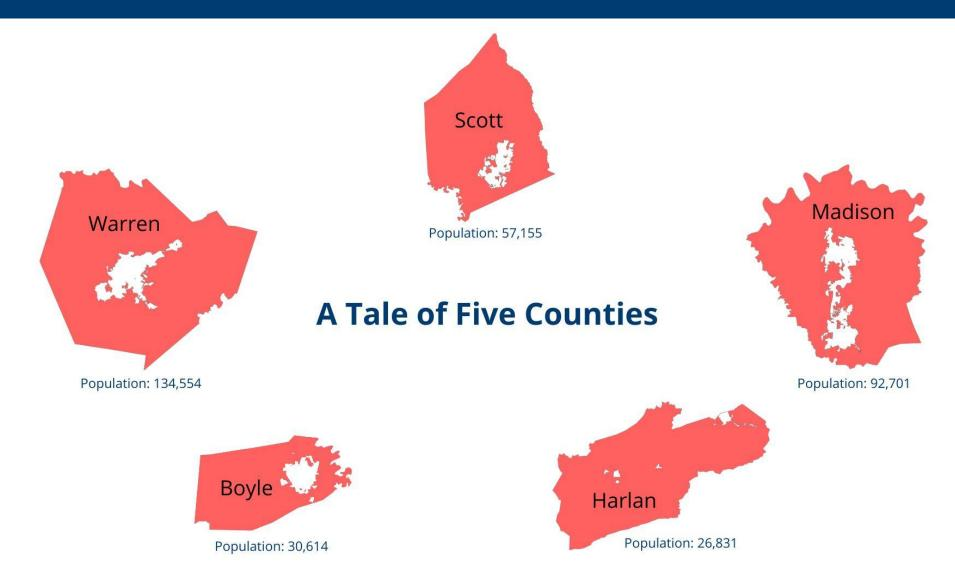
Source: KACo analysis of FY2021 Uniform Financial Information reports, excludes Fayette and Jefferson.

County Revenue Alternatives

38 states allow county sales tax authority



Leveling the Playing Field



2022 County Election Results

County Elected Official	Incumbent	Newly Elected	Total
Judge/Executives	75 (62.5%)	45 (37.5%)	120
Magistrates & Commissioners	332 (58.5%)	236 (41.5%)	568
Sheriffs	83 (69.2%)	37 (30.8%)	120
Jailers	82 (69.5%)	36 (30.5%)	118
County Clerks	93 (77.5%)	27 (22.5%)	120
County Attorneys	86 (71.7%)	34 (28.3%)	120
Coroners	88 (74.6%)	30 (25.4%)	118
Property Valuation Administrators	90 (75.0%)	30 (25.0%)	120
Total County Elected Officials	929 (66.1%)	475 (33.9%)	1404

^{*}Commonwealth's Attorneys and Circuit Court Clerks are elected to six-year terms. A few were on the ballot this year, but the majority will be on the ballot in 2024.



Contact Us

Jim Henderson

Executive Director 502-223-7667 Jim.Henderson@kaco.org

David Livingston

1st Vice President, Scott County Magistrate 859-296-4580 David.Livingston@scottky.gov

Shellie Hampton

Director of Government Affairs 502-546-6266 Shellie.Hampton@kaco.org