2025 Interim Joint Committee on Local Government

June 24, 2025



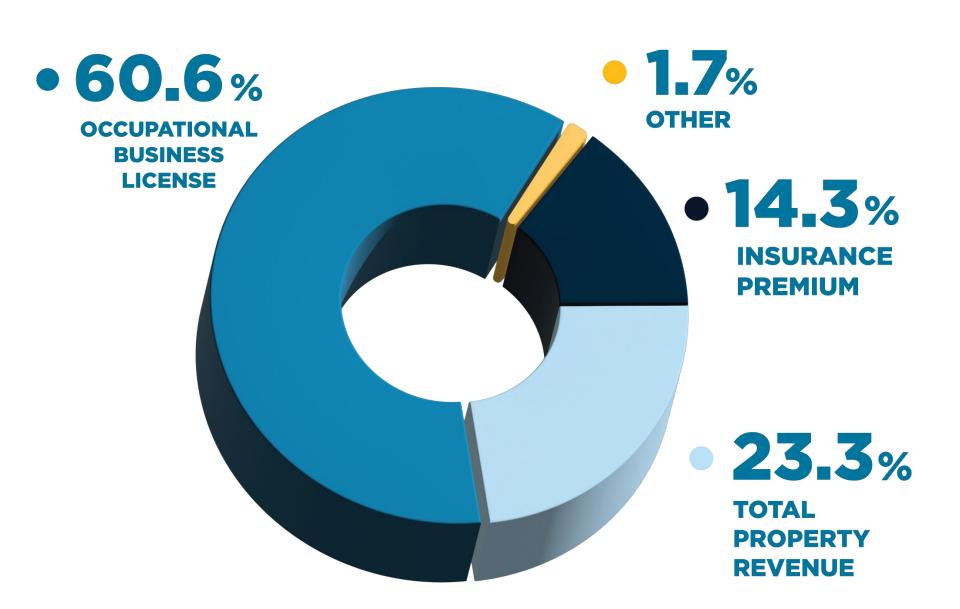
J.D. Chaney KLC Executive Director/CEO

Gracie Kelly KLC Director of Government Affairs

Municipal Tax Revenues

Primary sources of revenue:

- Occupational License Fees
- Property Taxes
 - Real \bigcirc
 - **Tangible Personal** 0
 - Motor Vehicles/Watercraft
- Insurance Premiums Taxes





Occupational License Fees

Constitutional Authority \bullet

Section 181 allows cities to levy license fees and taxes for revenue as permitted by the General Assembly.

Statutory Authority

- KRS 92.281
 - Allows cities to levy a tax on wages, net profits, and certain business ٠ activities.
- KRS 68.197 •
 - Applies if a city is in a county with 30,000+ population. ٠
 - Requires a credit: taxpayers who pay a county license fee get a credit again ۲ their city license fee to prevent double taxation and the stacking of local taxes.
- KRS 67.750-795 •
 - Establishes statewide standardization for local occupational taxes, including ۲ uniform definitions, allocation rules, and standard reporting forms.





	Tax Type	Number of Cities
inst	Gross Earnings	170
	Net Profits	89
	Gross Receipts	39

Property Taxes

Constitutional Limits

- KY Constitution § 157 •
 - The Kentucky Constitution sets a maximum property tax rate for cities based on population size.

10,000–14,999 p

Under 10,000 pe

Statutory Requirements

- KRS Chapter 132 •
 - General assessment and levy procedures.
- KRS 92.280 \bullet
 - Cities must adopt a property tax rate by ordinance.
- KRS 132.027 (HB 44) •
 - Limits annual revenue increases not the nominal rate:
 - Compensating rate: Produces same revenue as prior year.
 - 4% rate: Allows up to a 4% revenue increase over prior year without petition.
 - Above 4%: Requires a public hearing & can be recalled by voter petition.
- KRS 132.810 (Homestead Exemption) •
 - Reduces the taxable value of the primary residence for seniors (age 65+) and totally disabled homeowners.
 - Amount adjusts every 2 years for inflation.



City Population	Maximum Rate per \$100 Assessed Value		
15,000+ people	\$1.50		
,000–14,999 people	\$1.00		
nder 10,000 people	\$0.75		

Insurance Premium Tax

• Statutory Authority

- Authorized by KRS 91A.080
- Cities may levy a tax on insurance premiums for policies issued within city limits.
- Insurers collect the tax and remit it to the city.

• Applies to:

- Casualty
- Automobile
- Inland Marine
- Fire and Allied Perils
- Health
- Life





PAGE 5

Municipal Revenue by Source and Population

Population Range	Number of Cities in Population Range	Property Revenue	Occupational Business License Revenue	Insurance Premium Revenue
100,000 or greater	2	\$144,982,475	\$385,983,155	\$58,829,619
99,999 – 19,000	19	\$6,334,347	\$21,913,985	\$5,432,113
18,999 — 10,000	22	\$2,458,125	\$7,401,614	\$2,095,310
9,999 – 5,000	37	\$7,052	\$3,384,572	\$967 <i>,</i> 885
4,999 or less	328	\$1,224	\$620,508	\$197,127



Additional Revenues







Bank Deposit Franchise Fees Alcoholic Beverage Licenses & Regulatory Fees

Hotel Transient Room Taxes







Restaurant Taxes

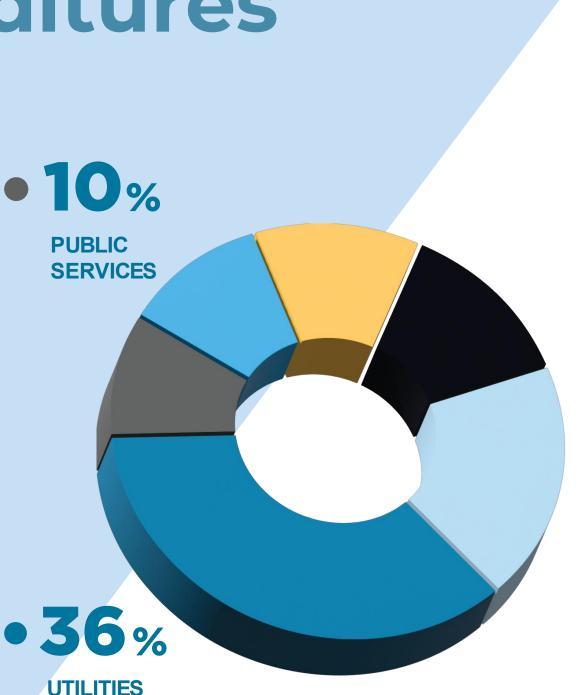
Franchise Fees: Electric, Natural Gas, Water/Wastewater, Other

City Services and Expenditures

- Kentucky cities provide essential services that keep communities safe, healthy, and thriving.
- Core services typically include:
 - Public Safety: Police, fire, and EMS protection.
 - Infrastructure: Streets, roads, sidewalks, and street • lighting.
 - Utilities: Water, sewer, and stormwater management. •
 - Community Services: Parks and recreation, libraries, housing assistance, and code enforcement.
 - Public Health & Welfare: Local health programs, senior • services, and social support.
 - Transportation: Public transit and local transportation systems.
 - General Government: Planning, zoning, and administrative support.
 - **Employee Pensions & Benefits: Funding for retirement** and health benefits for city workers.







• 11%

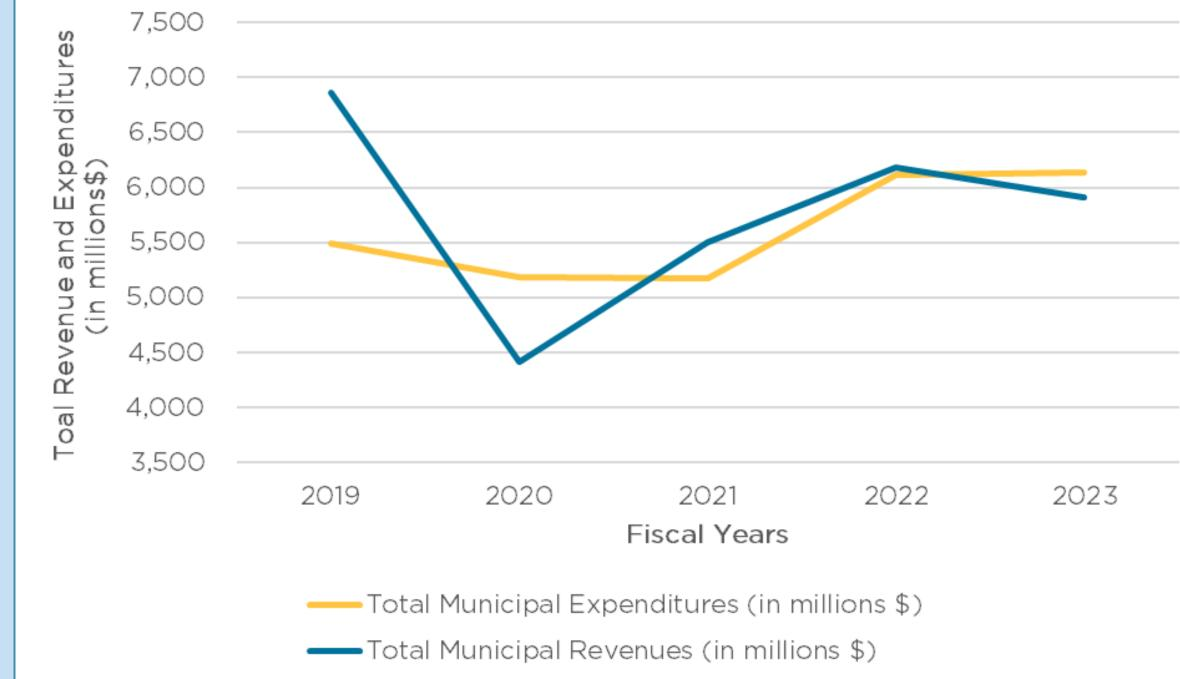
GENE RAL GOVERNMENT

2% COMMUNITY **SERVICES**

PENSION/ **BENEFI TS**

9% **PUBLIC** SAFETY

Rising Costs Outpace Local Revenue Growth









THANK YOU

KLC.ORG

Gracie Kelly KLC Director of Government Affairs gkelly@klc.org

J.D. Chaney KLC Executive Director/CEO jchaney@klc.org

