

Teachers' Retirement System of the State of Kentucky

Public Pension Oversight Board

June 1, 2020

Investment Performance

Retirement Annuity Trust Returns as of March 31, 2020 (unaudited)

	Quarter	FYTD	1-year	3-year	5-year	10-year	20-year
Gross	-14.18%	-7.58%	-4.33%	3.95%	4.49%	7.41%	5.33%
Benchmark	-14.11%	-8%	-4.85%	3.69%	4.59%	7.26%	N/A
Aon Index	-12.2%	N/A	-4.1%	3.9%	4%	6.8%	N/A
TRS Aon Rank	Top 74%	N/A	Top 53%	Top 31%	Top 28%	Top 11%	N/A
Net	-14.24%	-7.71%	-4.6%	3.65%	4.22%	7.18%	5.18%

30-year compounded gross return

7.64%



Cash Flow Update

Retirement Annuity Trust – Preliminary and Unaudited

	FYTD 2020 (Q3)	FYTD 2019 (Q3)
Cash Inflows		
Member contributions	\$ 234,343,000	\$ 216,520,000
Employer contributions/appropriations	827,777,000	799,599,000
Investment income (Net of any asset gains/losses)	278,953,000	349,730,000
Total Cash Inflows	1,341,073,000	1,365,849,000
Cash Outflows		
Benefit payments/refunds	1,650,374,000	1,597,452,000
Administrative expense	8,542,000	8,247,000
Total Outflows	1,658,916,000	1,605,699,000
Net cash flow before asset gain/(losses)*	(317,843,000)	(239,850,000)
Investment gains or losses (realized and unrealized)	(1,789,443,000)	55,943,000
Net plan assets		5' n
Beginning of fiscal year	\$ 20,371,910,000	\$ 19,981,633,000
At end of period	\$ 18,264,625,000	\$ 19,797,726,000
*Appreciation/depreciation in fair value does not generate cash inflows or outflows.		

Cash Flow Update

Health Insurance Trust – Preliminary and Unaudited

	FYTD 2020 (Q3)	FY 2019 (Q3)
Cash Inflows		
Member contributions	\$ 140,695,000	\$ 132,760,000
Employer contributions/appropriations	164,677,000	131,060,000
Recovery income	71,888,000	63,589,000
Investment income (net of any asset gains/losses)	8,017,000	6,367,000
Total Cash Inflows	385,277,000	333,776,000
Cash Outflows		
Benefit payments/refunds	228,045,000	232,228,000
Administrative expense	0	0
Total Outflows	228,045,000	232,228,000
Net cash flow before asset gain/(losses)*	157,232,000	101,548,000
Investment gains or losses (realized and unrealized)	(140,520,000)	26,784,000
Net plan assets		
Beginning of fiscal year	\$ 1,414,020,000	\$ 1,190,281,000
At end of period	\$ 1,430,732,000	\$ 1,318,613,000

TRS's Response to Coronavirus

Reaching out to members



Website video





Emails to retirees

From the Executive Secretary



View online version

Dear TRS retired member,

I hope this finds you well. During this pandemic, I wanted to reach out to let you know everyone at TRS is thinking of you and your wellbeing. I also want to make you aware of how your retirement system is operating normally in these abnormal times. If you have time, please click the link below to watch my four-minute informational video on the TRS website. The video summarizes how TRS is providing you the same services as always, even though the office is closed to visitors.

VIDEO LINK: https://trs.ky.gov/news/coronavirus-response-updates/

Don't worry about writing down all the links in the video, though you're free to pause it and write them down. All the links in the video are below and on the <u>TRS coronavirus response page</u> on the <u>TRS website</u>.

Do not hesitate to reach out to us



Seminars converted to webinars



Calling members 70 and over



TRS's Response to Coronavirus

Reaching out to members



Retirements handled normally Can be done through Pathway



Letter to MEHP participants

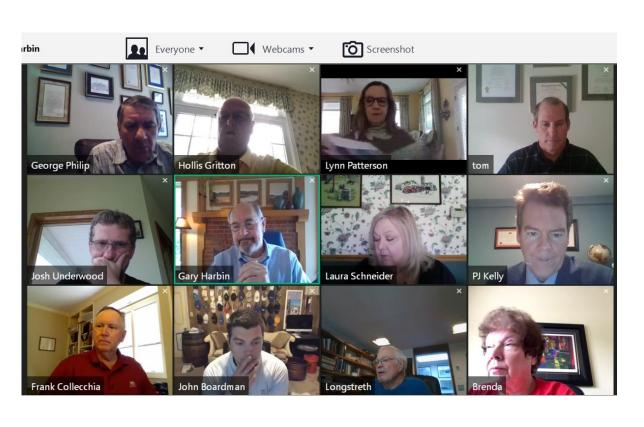


Remote counseling



TRS's Response to Coronavirus

Public meetings



March 16

Board of Trustees meeting

May 4

Insurance Committee meeting

May 21

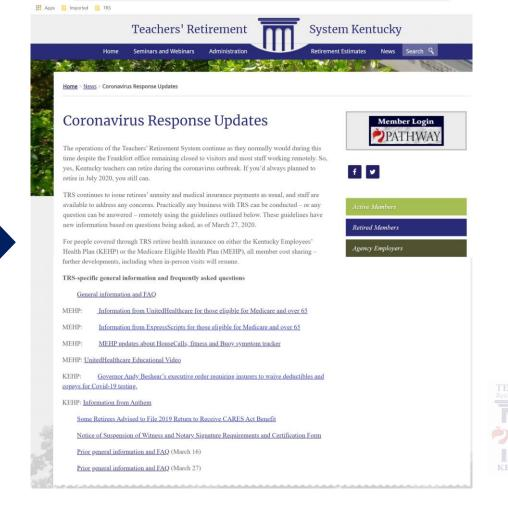
Investment Committee meeting

TRS Response Updates

https://trs.ky.gov/news/coronavirus-response-updates/

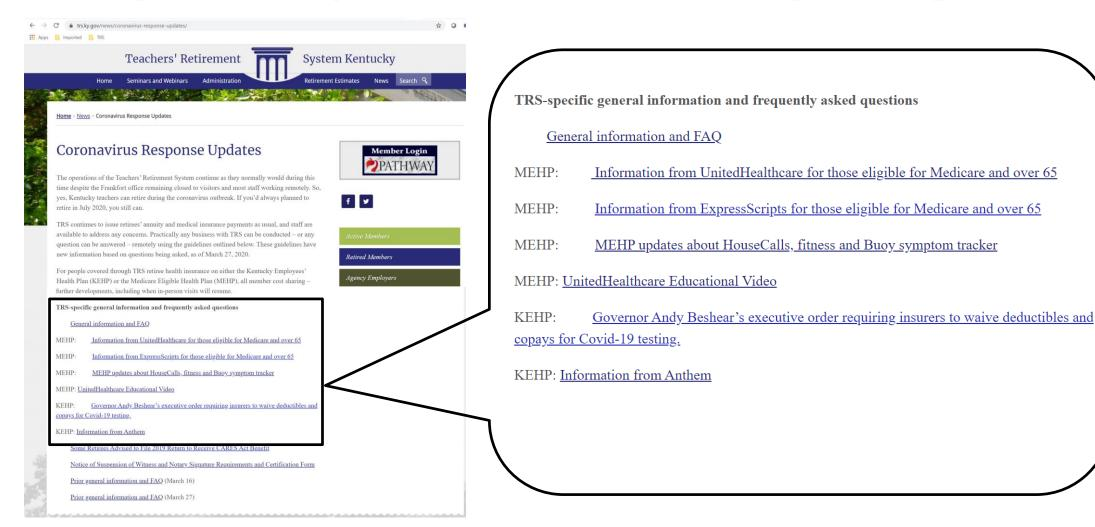
← → C · trs.ky.gov/news/coronavirus-response-updates/





TRS Response Updates

https://trs.ky.gov/news/coronavirus-response-updates/





Our Members Come First!

800-618-1687

8 a.m. – 5 p.m. ET Monday – Friday

info@trs.ky.gov https://trs.ky.gov

Protecting & Preserving Teachers' Retirement Benefits