
WORKFORCE, TRANSIT, TOLL CREDITS

INTERIM JOINT COMMITTEE ON TRANSPORTATION OCTOBER 25, 2018



Agenda

- Public Transit in Kentucky
- NKY Regional Workforce Needs
- Addressing the Issue
- State Role / Toll Credits

3 Large Urban Systems







- 6 Small Urban Systems
 - Ashland, Owensboro, Bowling Green, Elizabethtown & Henderson
- 26 Suburban and Rural Systems
 - Suburban and rural systems provide transportation in nearly every county in the state

Kentucky Public Transit Association

- Provide more than 30 million trips annually
 - To healthcare; To school; To jobs







- Education
 - Over 2.5 million School Trips Annually













• **Jobs** - Over **11** million work-based trips annually























































Transit Coverage in Cincinnati

The share of jobs in the metropolitan area that are in neighborhoods with public transit service.

ENTIRE METRO AREA

58.9%

RANK 80

CITIES ONLY

SUBURBS ONLY

99.9%

45.1%

Labor Access Rate in Cincinnati

The share of the metropolitan population that the typical job can reach in 90 minutes via public transit.

ENTIRE METRO AREA

22.5%

55

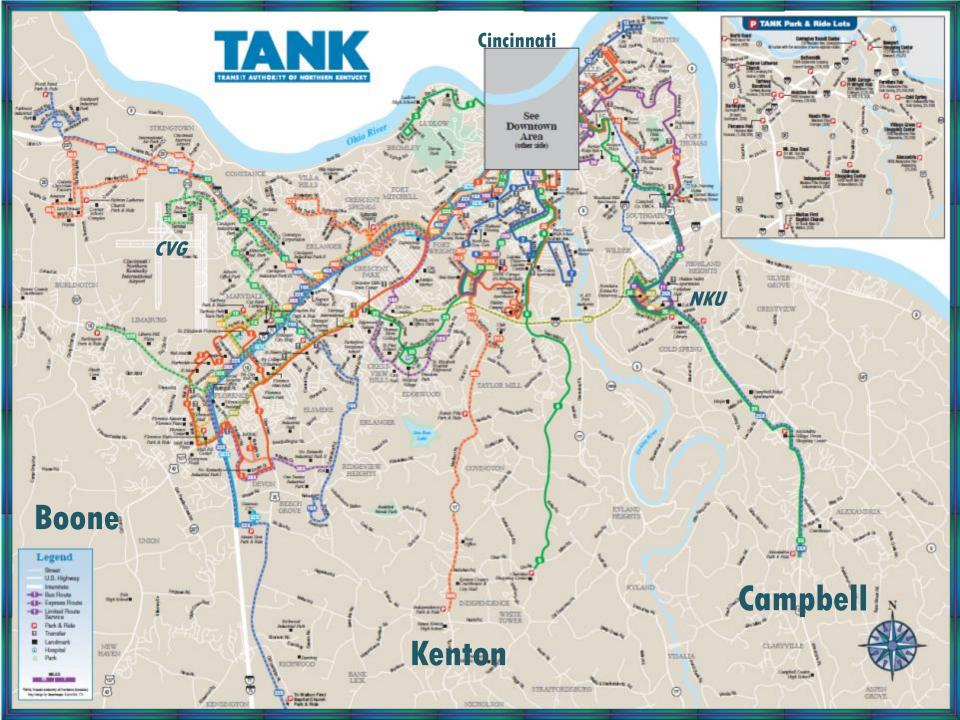
CITIES ONLY

SUBURBS ONLY

35.9%

11.8%







Bottleneck on Economic Growth

- Unemployment is low
- Goal: Workforce off sidelines > into jobs
- Transportation is a barrier
- If companies can't find workforce, relocate job

Employer Perspective

"We can't fully address our workforce needs without addressing transportation. It is imperative for our employees to be able to get to their place of employment efficiently and inexpensively."

Transit in our region is "vastly underfunded".

- Bob Castellini Chairman, Castellini Companies CEO, Cincinnati Reds

Addressing the Issue

- Involve Employers
- Use Technology
- Invest in Connections
- State Investment



Pilot Programs > Involve Employers

- DHL/Amazon at CVG
- Amazon and SMX in Hebron
- Club Chef in Kenton County
- FedEx in Richwood
- Convergys in Erlanger
- Many more...



East – West Express



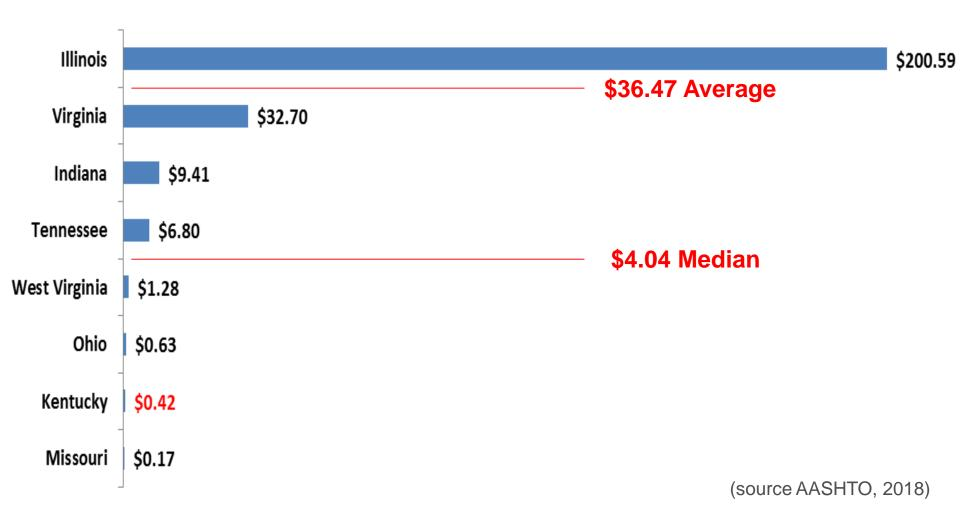
Circulators / Technology







State Transit Investment Per Capita, FY16



6. PUBLIC TRANSPORTATION

	2018-19	2019-20
General Fund	5,589,000	5,589,000
Restricted Funds	775,400	861,900
Federal Funds	25,781,600	25,768,300
TOTAL	32,146,000	32,219,200

- (1) Toll Credits: The Transportation Cabinet is authorized to maximize, to the extent necessary, the use of Toll Credits to match Federal Funds for transit systems capital grants.
- (2) Nonpublic School Transportation: Included in the above General Fund appropriation is \$3,500,000 in each fiscal year for nonpublic school transportation.

6. PUBLIC TRANSPORTATION

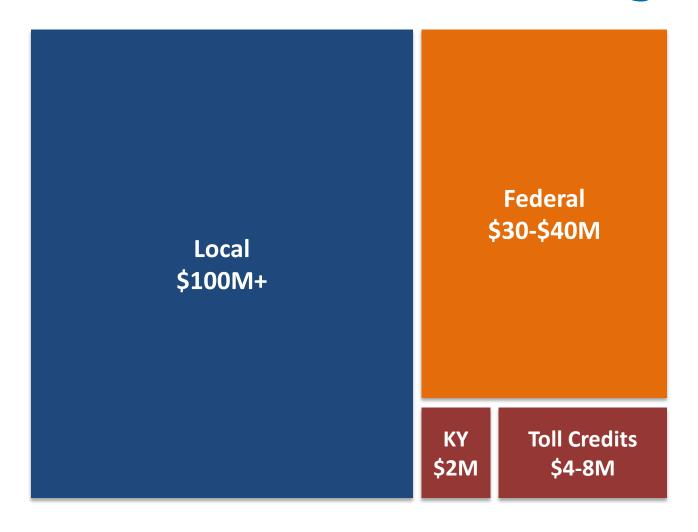
	2018-19	2019-20
General Fund	5,589,000	5,589,000
Restricted Funds	775,400	861,900
Federal Funds	25,781,600	25,768,300
TOTAL	32,146,000	32,219,200

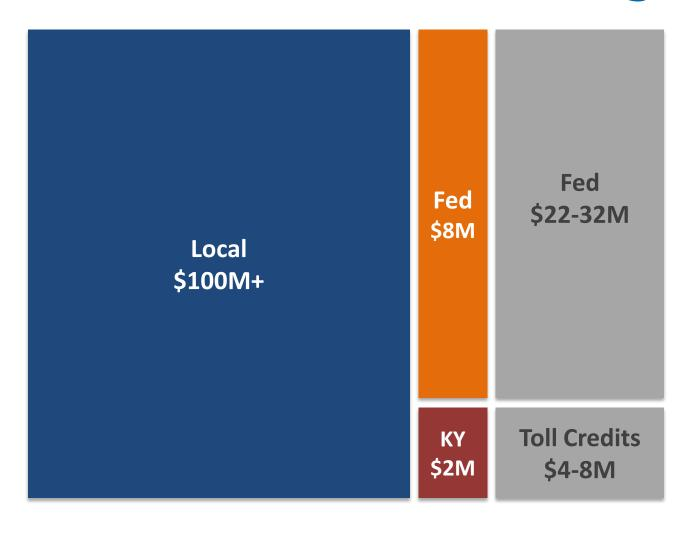
- (1) Toll Credits: The Transportation Cabinet is authorized to maximize, to the extent necessary, the use of Toll Credits to match Federal Funds for transit systems capital grants.
- (2) Nonpublic School Transportation: Included in the above General Fund appropriation is \$3,500,000 in each fiscal year for nonpublic school transportation.

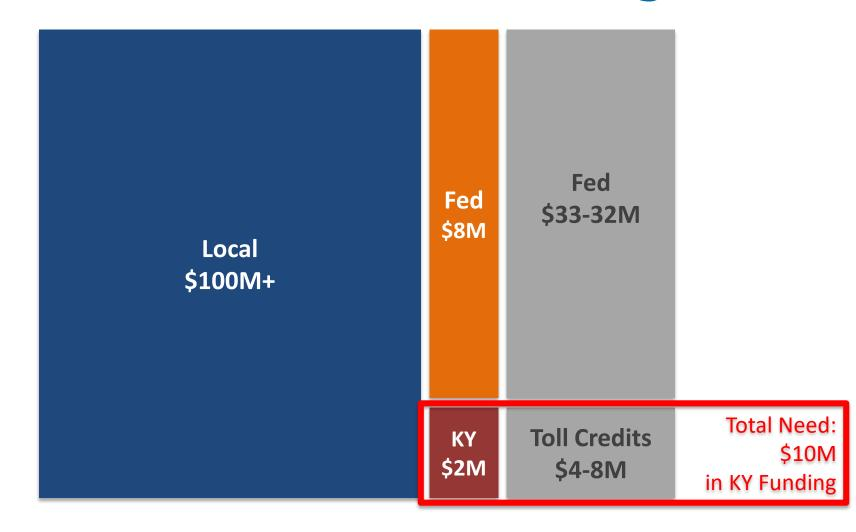
6. PUBLIC TRANSPORTATION

	2018-19	2019-20
General Fund	5,589,000	5,589,000
Restricted Funds	775,400	861,900
Federal Funds	25,781,600	25,768,300
TOTAL	32,146,000	32,219,200

- (1) Toll Credits: The Transportation Cabinet is authorized to maximize, to the extent necessary, the use of Toll Credits to match Federal Funds for transit systems capital grants.
- (2) Nonpublic School Transportation: Included in the above General Fund appropriation is \$3,500,000 in each fiscal year for nonpublic school transportation.








The crisis is NOW

Without a solution, KY will leave tens of millions of dollars of federal funding on the sideline.

Massive hit to connecting workforce to jobs.

Undermines statewide workforce efforts to move our residents to employment.





Questions?

Andrew Aiello
General Manager
859.814.2143
aaiello@tankbus.org