

## **BUDGET REVIEW SUBCOMMITTEE**

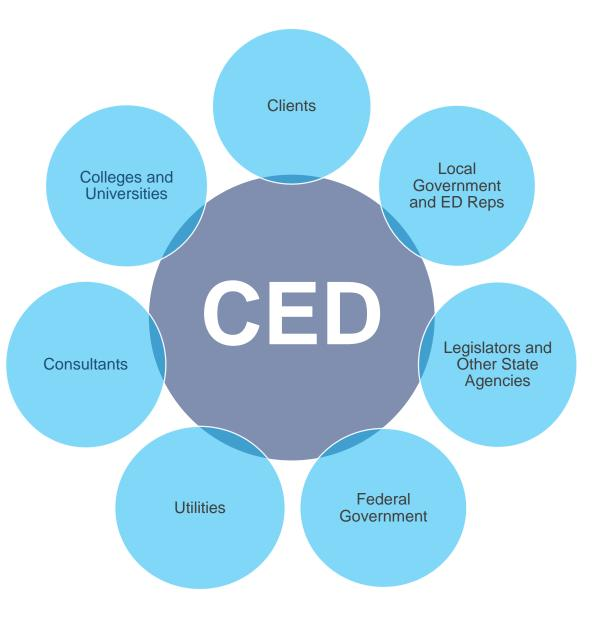
## ECONOMIC DEVELOPMENT, TOURISM AND ENVIRONMENTAL PROTECTION

August 17, 2022



# **OUR MISSION**

Earn trust, be strategic and a super collaborator in growing jobs and wages, improving access to broadband, clean water, roads and bridges and great schools while stimulating investments in all our interdependent communities in creating a promising future as part of Team Kentucky



# BUILDING A BETTER KENTUCKY

## CREATING AN ECONOMY THAT WORKS FOR ALL KENTUCKIANS

## Focusing on:

- Growing well-paying jobs of the future through start-ups, expansions and attraction
- Supporting our existing companies
- Targeted industry clusters that strengthen all facets of Ky
- Shared responsibilities / Shared regional opportunities







#### CABINET FOR ECONOMIC DEVELOPMENT

#### Leadership Covenants

#### MYSELF

#### Passion for Serving:

Start with what our KY neighbors need and work backwards. Be obsessed on building a better Kentucky. Collaborate with local, regional and state partners, share in the successes, own the challenges

#### Straight Talk

Face reality. Listen and speak up. Honesty is your responsibility

#### **Bias for Action**

If you see something, do something. Simplify to move fast, winning is our culture

#### Lead with Impact

Nothing worthwhile is given to you. True change starts with the end of your comfort zone. Create an impact that gets results

#### Accountability

You own it. You are in charge. Do what you say you are going to do.

### At the Kentucky Cabinet for Economic Development

#### MY TEAM

#### Serve

You earn the privilege to lead. There is no leadership without followership from your team and the stakeholders you serve

#### Listen

Ask questions. Seek out different points of view. Walk the talk and collaborate, be inclusive

#### Build

Hire better than yourself. Set the bar high. Equip your team, then get off the field. Go deep when needed. Unleash talent, it knows no rank

#### Lead

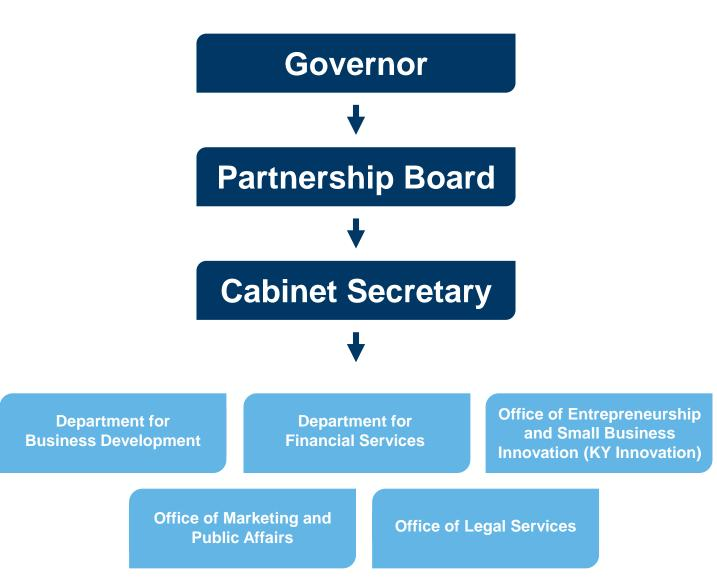
Set the strategy. Develop a disciplined structure, follow process and create a management system. Recognize success.

#### **Results Matter**

Building a better Kentucky is our shared responsibility, serving is a key, and being true to society, abiding the right governance and protecting the environment are not mutually exclusive

# CABINET FOR ECONOMIC DEVELOPMENT

Primary state agency responsible for encouraging job creation, business retention and new corporate investment in Kentucky



## TEAM KENTUCKY INTERNATIONAL

**CED BOARDS** 

Kentucky Economic Development Finance Authority (KEDFA)

> Bluegrass State Skills Corporation (BSSC)

Commission on Small Business Innovation & Advocacy (CSBIA)

Europe = Finn Weisse

Asia = Mike Takahashi



@CEDKYGOV

# KENTUCKY BREAKS RECORDS IN 2021

- Last year, Kentucky shattered the all-time economic development records for investment and job creation:
  - 262 new and existing project announcements
  - Over \$11.2 billion in announced investments
  - Over 18,000 full-time jobs created
  - Kentucky's average incentivized hourly wage for projects statewide in 2021 was \$23.99 before benefits



In 2021, the average incentivized hourly wage was the second-highest across the past seven years

Rank	Average Hourly Wage	Year Preliminarily Approved
1*	\$28.38	2019
2	\$23.99	2021
3	\$21.93	2020
4	\$21.39	2017
5	\$20.94	2016
6	\$20.64	2018
7	\$19.96	2015

\*Includes UPS pilots announcement, 1,000 jobs at \$70 average hourly wage

# **TOP 5 INDUSTRIES – 2021**

### **BY ANNOUNCED INVESTMENT**

1. Automotive	\$6.7B
2. Food, Beverage & Agritech	\$1.1B
3. Metals	<b>\$970M</b>
4. Business/Financial Services	\$770M
5. Plastics & Rubber	\$295M

### BY ANNOUNCED JOBS

1. Automotive	7,260
2. Business/Financial Services	3,700
3. Metals	1,600
4. Food, Beverage & Agritech	1,300
5. Logistics & Distribution	1,000

# **2022 YEAR-TO-DATE**

9,400-plus new full-time jobs announced

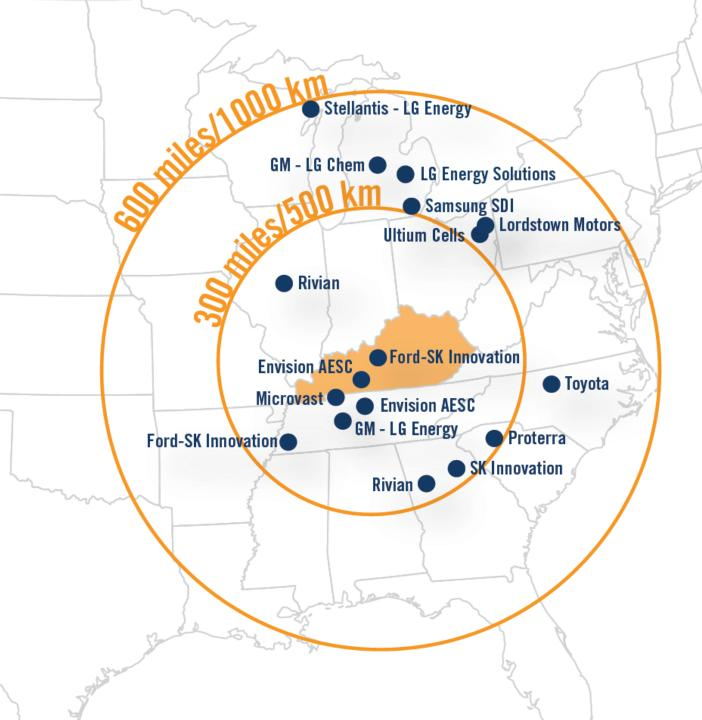
100-plus private-sector expansion or new-facility-location projects announced

\$5.12 billion announced investment

1000

曲目

Envision AESC – 2nd largest economic development project in KY \$2 billion investment and 2,000 jobs in Warren County



# THE CENTER OF AN AUTOMOTIVE REVOLUTION

- Kentucky is located at the center of the electric-vehicle battery manufacturing corridor.
- The same ideal geographic location that makes Kentucky a national leader in logistics is positioning the state to lead the way in EV growth.

# **IMPACT ON KENTUCKY**

## **Industry Leader**

Recent announcements position KY as the EV Battery Capital in the U.S.

## **Opportunities**

Skilled job opportunities for Kentuckians

## 1 out of every \$11

In Kentucky's economy is tied to the automotive industry

## 1 out of every 17

Workers who work in the U.S. automotive industry, work in Kentucky

## \$8B+ Announced in EV Investments

(Since 2021)



# **INTERNATIONAL INVESTMENT**

+

S39 internationally owned facilities employing 113,000+ workers

- S 34 nations
- 5<sup>th</sup> nationally in percentage of workers employed by an international company
- 217 internationally-owned automotive facilities employing more than 50,000 workers

13

\*

<u>iiii</u>

÷

۲

✡

# COUNTRIES TOP **BY ANNOUNCEMENTS IN**

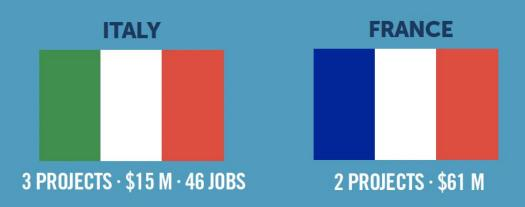
**CANADA** 



6 PROJECTS · \$202 M · 270 JOBS

**MEXICO** 

4 **PROJECTS** · \$104 M · 671 JOBS





**CHINA** 



3 PROJECTS · \$530 M · 1,590 JOBS

UNITED KINGDOM

2 PROJECTS · \$2.2 M · 7 JOBS

SWEDEN



**SOUTH KOREA** 



1 PROJECT · \$5.8 B · 5,000 JOBS

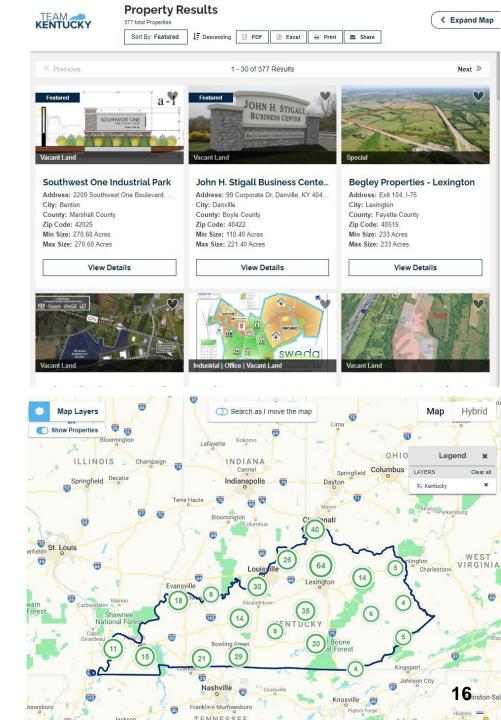
# TRENDS

- EV and battery manufacturing
- Speed to market
  - Unprecedented infrastructure needs
  - Team approach across Kentucky
- Long-term partnership
  - Existing industry & community support
  - Workforce recruitment and development
- Construction materials, cost and availability
- Renewables
  - Requirement for manufacturers
  - Interest from solar farm developers



# KY PREPARED MORE GRADE-A SITES & BUILDINGS

- Speed to market
- Team effort to attract investment
- Product Development Initiative Pilot (2019-2022)
  - Nearly \$3 million being invested in 8 communities
  - 1<sup>st</sup> success Henderson
    - \$175,000 matching grant extends gas line to site on Highway 425 Bypass
- Kentucky Product Development Initiative (HB 745)
  \$100 million





# HOW WE CAN HELP

## PROGRAMS

- Incentive programs
- Build-Ready Certification
- Select Kentucky
- Work Ready Communities
- Ky Product Development Initiative
- Opportunity Zones

## SERVICES

- Site evaluation services
- Detailed community data
- Connect you to resources and expertise
- Incentive and training inducements
- Workforce services
- Advocacy

# **KY INNOVATION HUBS**

Partnered with private non-profits through a competitive RFP process to create six regional KY Innovation Hubs



## www.kyinnovation.com/hubs/









UNIVERSITY OF

## **UNIVERSITY PARTNERSHIPS**

- Kentucky Commercialization Ventures (KCV)
  - Statewide tech transfer office partnership
  - IP and legal advocacy
  - Managed by KSTC, UK and UofL

## Small Business Innovation Research (SBIR/STTR)

- Outreach
- Accelerators/Assistance New DOD accelerator
- Microawards
- Matching Funds
- Federal-Funded Translational Research Support
  - NIH KYNETIC hub for biomedical innovations
  - NSF EPSCoR hub for engineering

## **INCENTIVES** NEEDED TO "STAY IN THE GAME"

Lowers the cost of doing business to give the new/expanding business a competitive edge

Ensures a company's long-term presence in Kentucky

All 50 states offer financial incentives

## **TAX INCENTIVE PROGRAMS** ALL ARE PERFORMANCE-BASED

Tax Increment Financing (TIF)		Kentucky Angel Investment Tax Credit (KAITC)	Kentucky Reinvestme Act (KRA	ent 🛹	Kentucky Investment Fund Act (KIFA)
Kentucky Business Investment (KBI)	Kentucky Entertainme Incentive (KEI) Progra	nt	Kentucky Jobs Retention Act (KJRA)		
Kentucky Small Business Tax Credit (KSBTC)	Ent Initia	ntucky erprise ative Act (EIA)		Kentucky Selling Farmer Tax Credit (KSFTC)	Incentives for Energy- Related Business Act (IEBA)

## **CASH PROGRAMS** ALL ARE PERFORMANCE-BASED

- KEDFA Loans and Grants
- High-Tech Investment and Construction Pool
- Economic Development Fund (EDF)
- Kentucky Rural Hospital Loan Program (KRHLP)
- Kentucky Small Business Credit Initiative KSBCI
  - Kentucky Collateral Support Program KYCSP
  - Kentucky Loan Participation Program KYLPP
- Export Assistance STEP Grant
- SBIR/STTR Funding Assistance & Matching Funds



## WORKFORCE PROGRAMS ALL ARE PERFORMANCE-BASED

## Bluegrass State Skills Corporation (BSSC)

- Grant-in-Aid (GIA)
- Skills Training Investment Credit (STIC)
- Metropolitan Tax Credit





# **COMPLIANCE MATTERS**

Over 1,200 projects with a monitoring status as of June 30, 2022

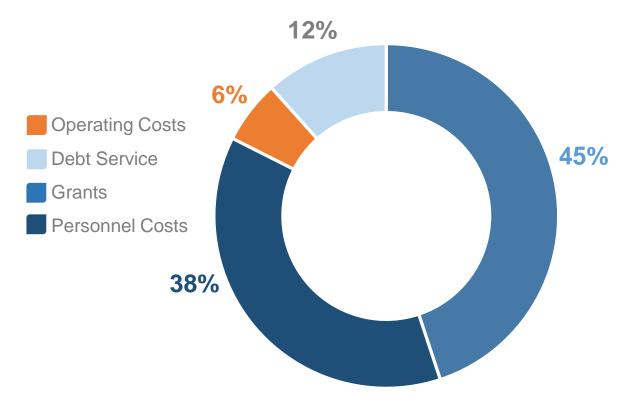
Tax Incentive Program	# of Projects	Tax Incentive Program	# of Projects	Cash Program	# of Projects
BSSC – STIC	40	KIFA	6	BSSC – GIA	129
IEIA *	2	KIRA *	2	EDF	24
KAITC	171	KJDA *	1	KEDFA Loan/Grant	14
KBI	493	KJRA	3	KRHLP	5
KEIA	160	KRA	37	KSBCI	74
KEI	26	KREDA *	27		
KIDA	5	TIF	31		
NIDA	J	* Dragram no long			

\* Program no longer accepting applications

Annual compliance audits from independent CPA firm have been clean.

# **ACTUAL - FY 2022**

### ACTUAL EXPENDITURES Excluding Non-Recurring/Line Item Grants



### SOURCE OF FUNDS ACTUAL

TOTAL	\$59,483,252
Restricted Fund	\$2,679,122
General Fund	\$56,804,130

\* Budget also includes \$354,833 of Federal funds expended

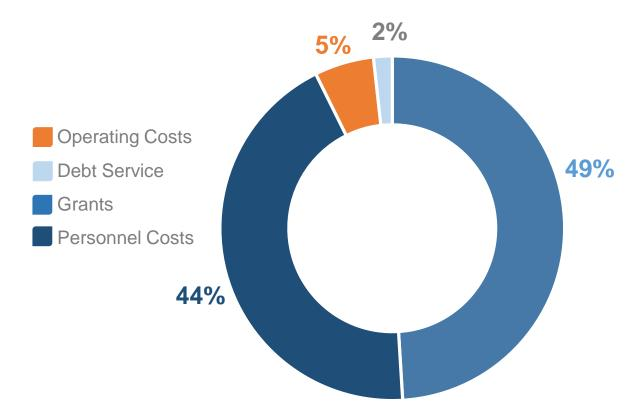
EXPENDITURES	ACTUAL
Personnel Costs	\$10,821,534
Operating Costs	\$1,712,538
Grants – Recurring	\$12,957,080
Debt Service	\$3,352,500
TOTAL	\$28,843,652
Grants – Non-Recurring/Line Items	\$30,639,600
TOTAL	\$59,483,252

\* Debt Service pertains to additional appropriations in the capital budget of \$7.5 million for cash programs and \$35 million for a KEDFA Loan.

# **BUDGET – FY 2023**

## **PROJECTED EXPENDITURES**

**Excluding Non-Recurring/Line Item Grants** 



### SOURCE OF FUNDS BUDGET

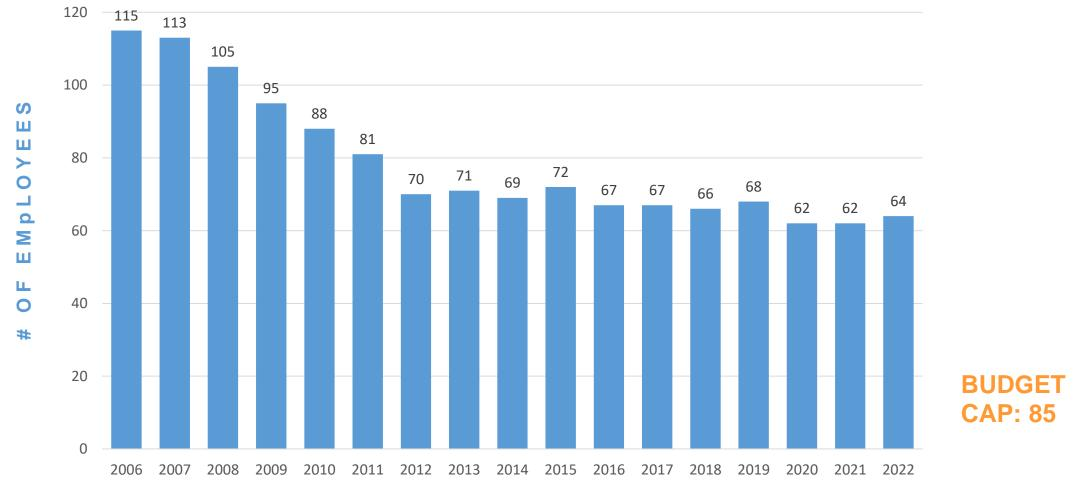
General Fund	\$285,495,200
Restricted Fund	\$28,044,500
TOTAL	\$313,539,700

\* Budget also includes \$301,000 of Federal funding

EXPENDITURES	BUDGET
Personnel Costs	\$14,112,800
Operating Costs	\$1,802,600
Grants – Recurring	\$15,858,300
Debt Service	\$ 566,000
TOTAL	\$32,339,700
Grants – Non-Recurring/Line Items	\$281,200,000
TOTAL	\$313,539,700

\* Debt Service pertains to additional appropriations in the capital budget of \$15 million for cash programs (KEDFA Loan, Economic Development Fund and High-Tech Pool programs).

# CED EMPLOYEE HEADCOUNT



























-



E.



3

Ì



(a)



**W** 

8



P

20

























28







## **THANK YOU**



CABINET FOR ECONOMIC DEVELOPMENT