

CABINET FOR HEALTH AND FAMILY SERVICES

Senate and House Joint Health Services Committee Overview of the Department for Medicaid Services January 12, 2023

Veronica Judy-Cecil, Sr. Deputy Commissioner Steve Bechtel, Chief Financial Officer



Kentucky Medicaid at a Glance

- Approximately 1.7 million members
 - Over half of Kentucky's children
 - Traditional and Expansion
 - 138% Federal Poverty Level: \$18,754
- Over 69,000 enrolled providers

• \$15.1 billion in total SFY 2022 expenditures (Administrative and Benefits combined)



Department at a Glance

Fiscal Management

Health Care Policy

Health Plan Oversight

Information Systems

Long-Term
Services and
Supports

Program Integrity

Quality and Population Health



Covered Populations

- Deemed Eligible Newborns
- Low-income Children
- Kentucky Children's Health Insurance Program
- Foster Children
- Adoption Subsidy
- Department of Juvenile Justice
- Low-income Adult
- Parents and Caretaker Relatives
- Pregnant Women
- Modified Adjusted Gross Income Spend Down
- Former Foster Care
- Transitional Medicaid Assistance
- Emergency Time-Limited
- Advance Premium Tax Credit
- KY Integrated Health Insurance Premium Payment

- Non-SSI Regular Medicaid
- Time-Limited for Aged, Blind or Disabled Immigrants
- Regular Social Security Income (SSI)
- Ex Parte SSI
- Pass Through Disabled Adult Children
- State Supplementation
- Long Term Care
- Qualified Medicare
- Specified Low-Income Medicare
- Medicare Qualified Individuals
- Qualified Disabled Working Individuals



Covered Services

- Medically Necessary (mandatory and optional)
- Non-Emergency Medical Transportation
 - Administered by Office of Transportation Delivery within Transportation Cabinet
- School Based Services
 - Billed through KY Department of Education and includes administration and services
- Health Access Nurturing and Development Services (HANDS)
 - Administered by Department of Public Health
- First Steps
 - Administered by Department of Public Health

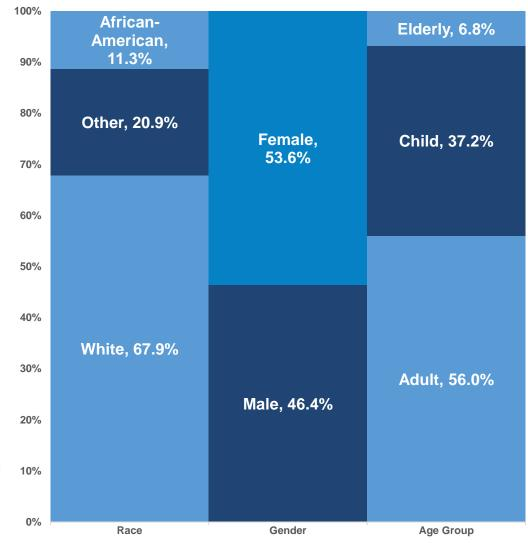


KY Medicaid Enrollment



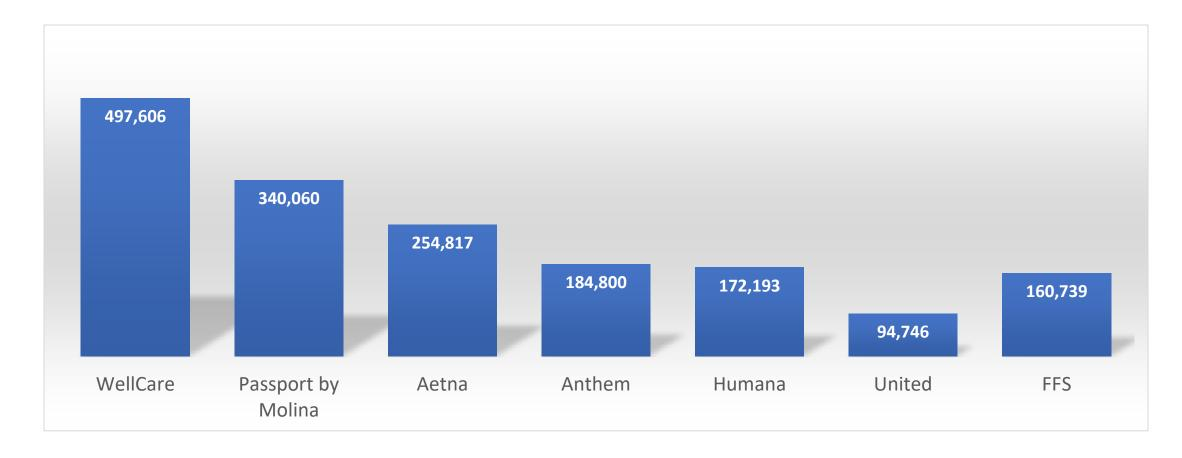
Percentage by County







KY Medicaid Enrollment by Plan



NOTE: Aetna includes 27,808 Supporting Kentucky Youth(SKY) members



Fee-for-Service v Managed Care

Fee-for-Service (FFS)

- State pays providers directly
- Budget difficult to predict and if costs exceed budget then must make program cuts if no additional appropriation
- Population is generally individuals in long-term care, have intellectual or developmental disabilities or need supports to remain in home or community
- Not able to offer value-added benefits or incentives
- Pilot programs and value based payments must be done through waivers which require federal approval, budget neutrality, and use of limited resources for implementation, monitoring and evaluation
- Difficult to innovate or quickly adjust to changing health care landscape and staff needs due to personnel limits and state hiring practices
- Directed Payments are limited to Upper Payment Limit (UPL) on reimbursement

Managed Care Organization (MCO)

- State pays MCO a fee for each person enrolled in the MCO and it pays providers
- Budget predictability as MCO takes on the risk if spending exceeds payments – minimum medical loss ratio ensures funds are spent on health care services
- Population is generally non-disabled children and adults under 65
- Offer value-added benefits and incentives
- Pilot programs and value based payments are easier to implement through agreements between MCO and provider or vendor
- Able to quickly innovate or adjust to changing health care environment including hiring staff for care management and call centers
- Directed Payments are limited to Average Commercial Rate for reimbursement which is higher than UPL



Types of Medicaid Waivers

- <u>Section 1115 waivers</u> Often referred to as research and demonstration waivers, these allow states to temporarily test out new approaches to delivering Medicaid care and financing.
- Section 1915(c) waivers Home and Community-Based Services (HCBS) waivers are designed to allow states to provide home and community-based services to people in need of long-term care. This means they can stay in their own home or a community setting (such as a relative's home or a supported living community) instead of going into a nursing facility.
- Section 1915(b) waivers "Freedom of choice waivers" allow states to provide care via managed care delivery systems. These organizations contract with state Medicaid agencies, and are paid from the state Medicaid fund for providing health care services to the beneficiaries, thus limiting the individual's ability to choose their own providers.



TEAM KY 1115 Waiver

- Extends coverage to former foster care youth under age 26 who were in foster care under the responsibility of another state on the date they turned 18 and who were enrolled in Medicaid
- Substance use disorder (SUD) program available to all Medicaid members
- Waives non-emergency medical transportation (NEMT) for methadone treatment services
- Aligns Medicaid member redeterminations with their employer-sponsored insurance open enrollment period
- Expires September 20, 2023 Extension filed 9/30/22
- Amendment pending to include SUD for incarcerated (submitted 11/25/20)



Kentucky's 1915(b) Waivers

Managed Care

- Allows KY to use MCOs to deliver care to enrollees
- Risk based capitated payment model

Non-Emergency Transportation (NEMT)

- Operated through a contract with the Kentucky Department of Transportation (DOT)
- DOT contracts with brokers
- Brokers contract with transportation providers
- Risk based capitated payment model



1915(c) Waivers

- Specific Services in HCBS
 - Case management
 - Homemaker
 - Home health aid
 - Personal care
 - Adult day health
 - Habilitation
 - Respite
- Members also receive all State Plan services

Participant Directed Services: Some waivers allow individuals to hire their own providers for non-medical, non-residential waiver services. This option gives waiver participants more choice, flexibility and control over their supports and services.



Kentucky's 1915(c) HCBS Waivers

Department for Medicaid Services operates ABI, ABI LTC and Model II

Department for Aging and Independent Living operates **HCB** and **PDS**

Acquired Brain Injury (ABI)

Acquired
Brain Injury
Long Term
Care
(ABI LTC)

ABI & ABI LTC: For individuals age 18 or older with an acquired brain injury

HCB: For individuals age 65 and older or individuals of any age with a physical disability

Home and Community Based (HCB) Model II Waiver (MIIW) MIIW: For individuals dependent on a ventilator 12 or more hours a day or on an active, physician monitored weaning program

Department for Behavioral Health,
Developmental and Intellectual
Disabilities operates SCL and
Michelle P

Michelle P. Waiver (MPW)

Supports for Community Living (SCL)

MPW & SCL: For individuals with intellectual or developmental disabilities



1915(c) Waiver Enrollment

WAIVER	MEMBERS
ABI Acute	232
ABI LTC	426
НСВ	14,634
Model II	24
Michelle P	10,040
SCL	4,833



Medicaid Benefits Budget

Benefits w/KCHIP (Dept 748)

	SFY 2021 ACTUAL	SFY 2022 ACTUAL	SFY 2023 Budgeted	SFY 2024 Budgeted
General Fund	\$2,018,893,700	\$1,934,395,200	\$1,962,892,300	\$2,402,688,700
Restricted Agency Funds	\$662,841,900	\$599,576,300	\$1,586,012,300	\$1,383,080,900
Federal Funds	\$11,703,230,300	\$12,358,299,200	\$11,723,695,600	\$12,061,242,200
TOTAL	\$14,384,965,900	\$14,892,270,700	\$15,272,600,200	\$15,847,011,800



Medicaid Benefits Budget

Approximately 22% of MCO payments are related to directed payments

	SFY 2020	SFY 2021	SFY 2022	SFY 2023 (to date)	<u>Total</u>
Hospital Rate Improvement Program (HRIP)	I YYX X5Y X1111 I	\$781,227,100	\$1,145,677,000	\$513,614,100	\$2,538,878,000
Ambulance Provider Assessment Program (APAP)	S0	\$26,248,700	\$41,463,500	\$22,295,000	\$90,007,200
University Directed Payment	\$831,091,500	\$1,162,908,100	\$1,490,850,400	\$614,388,800	\$4,099,238,800
	\$929,451,300	\$1,970,383,900	\$2,677,990,900	\$1,150,297,900	\$6,728,124,000



Medicaid Waiver Expenditures

	SFY 2021	SFY 2022	In	crease/Decrease	% change from 2021	SFY	2023 (Thru Nov)
Supports for Community Living Waiver	\$ 384,843,900	\$ 395,915,100	\$	11,071,200	2.88%	\$	190,076,100
Michelle P Waiver	\$ 333,053,200	\$ 346,373,800	\$	13,320,600	4.00%	\$	151,197,100
Home & Community Based Waiver	\$ 17,229,100	\$ 18,976,400	\$	1,747,300	10.14%	\$	11,111,500
Adult Day Care Waiver	\$ 202,120,400	\$ 265,984,600	\$	63,864,200	31.60%	\$	185,381,100
Brain Injury Waiver	\$ 29,211,300	\$ 26,760,500	\$	(2,450,800)	-8.39%	\$	11,883,600
Brain Injury Long term Care Waiver	\$ 27,810,000	\$ 31,168,500	\$	3,358,500	12.08%	\$	15,908,100
	\$ 994,267,900	\$ 1,085,178,900	\$	90,911,000	9.14%	\$	565,557,500

- In aggregate, the six Medicaid Waiver programs experienced a \$90.9m (9.14%) increase in total expenditures in SFY 2022 when compared to SFY 2021
 - Decrease in Brain Injury Waiver was due to decreased utilization due to COVID in early part of SFY 2022
- The American Rescue Plan Act HCBS spending plan has been submitted to the Centers for Medicare and Medicaid Services (CMS) and is pending federal approval to reallocate the increased HCBS Federal Medicaid Assistance Percentage (FMAP) to provide the 10% rate increase across all waivers as detailed in the SFY 2023 budget



Public Health Emergency (PHE)

The Secretary for the Department of Health and Human Services declared a public health emergency on January 31, 2020, due to COVID-19



The PHE allowed states several flexibilities by:

- Triggering a variety of federal emergency powers
- Temporarily waiving certain Medicaid and Children's Health Insurance Program (CHIP) requirements and conditions
- Permitting continuous coverage



PHE flexibilities remain in effect

- The PHE has been extended numerous times
 - Most recent extension on October 13, 2022.
 - CMS has not released a 60-day notice to end the PHE (required); it is assumed the PHE will be extended until (at least) January 11, 2023



Upon PHE expiration

- ✓ Restart Medicaid and CHIP eligibility reviews (renewal process)
- ✓ Resume pre-employment background and screening requirements for various providers
- ✓ Permanently incorporate KYspecific telehealth policies
- ✓ Resume recoupments and payment intercepts



Consolidated Appropriations Act 2023

- Delinks maintenance of effort (MOE) continuous coverage from the public health emergency
- Allows states to begin processing Medicaid redeterminations April 1, 2023
- Phases down enhanced Federal Medicaid Assistance Percentage (FMAP)
- Requires states to offer 12 months continuous eligibility for children
- Improves access to behavioral health services
- Extends the Children's Health Insurance Program (CHIP) to 2029
- Extends Money Follows the Person (MFP) rebalancing through 2027
- Provides protections against spousal impoverishment for recipients of home and community-based services



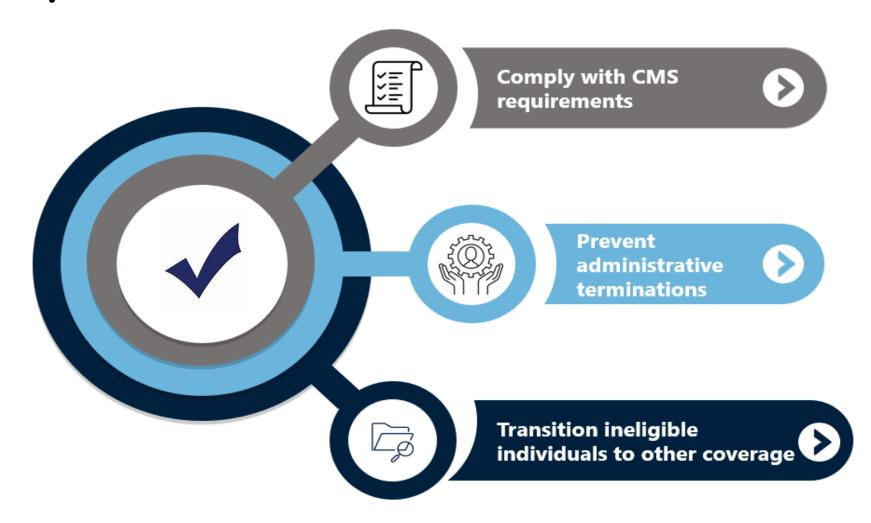
FMAP Phase Down

- Continued receipt of enhanced FMAP from April 1, 2023 to December 31, 2023 contingent upon the following conditions:
 - Comply with federal requirements and any other strategies approved (or required at a later date) by the Department of Health and Human Services
 - "Attempt to ensure" up-to-date enrollee contact information (including mailing addresses, phone numbers, and email addresses)
 - Do not disenroll anyone who is determined ineligible for Medicaid based on returned mail, without first making a good faith effort to contact the individual using more than one modality
 - Eligibility standards, methodologies, or procedures cannot be more restrictive than those in place as of January 1, 2020

Transition Period	FMAP Enhancement
Beginning of the PHE through March 31, 2023	6.2 percentage points (as under FFCRA)
April 1, 2023 through June 30, 2023	5.0 percentage points
July 1, 2023 through September 30, 2023	2.5 percentage points
October 1, 2023 through December 31, 2023	1.5 percentage points
January 1, 2024	FFCRA FMAP bump expires



Kentucky's Renewal Goals





Preparing for the Renewal Process



Review CMS Guidance

Review CMS State Health Official (SHO) Letters and additional guidance provided to inform decision-making on KY's renewal approach



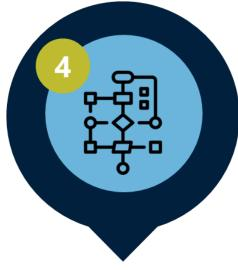
Review Internal Processes

Engage key DMS decision makers and internal teams to identify resources and training



Select the Approach to Renewals

Identify the best approach for Kentucky for renewals (engage stakeholders and those actively requiring renewal process)



Prepare the System

Prepare the system to restart renewals and allocate caseload over 12 months



Communications and Stakeholder Engagement

Design communications to support stakeholders and their necessary actions/roles, & work directly with stakeholders to support efforts



KY Medicaid Renewals: Overall Snapshot

Medicaid current population: 1,704,399



Of those, **85,400** are over 138% FPL and may qualify for other coverage such as a Qualified Health Plan (QHP) with Advance Premium Tax Credit (APTC)

Age Group	Member Count	% of Member Count
18 or younger	61,203	25%
19 to 64	166,200	68%
65 or older	15,965	7%
Grand Total	243,368	



QUESTIONS

